# REFRAMING CONVERSATIONS THROUGH SIGNAGE: USING VIDEO-BASED DATA COLLECTION TO CAPTURE VISITOR TALK AT ZOO AND AQUARIUM EXHIBITS

# Kelly Riedinger, Victoria Bonebrake, & Martin Storksdieck

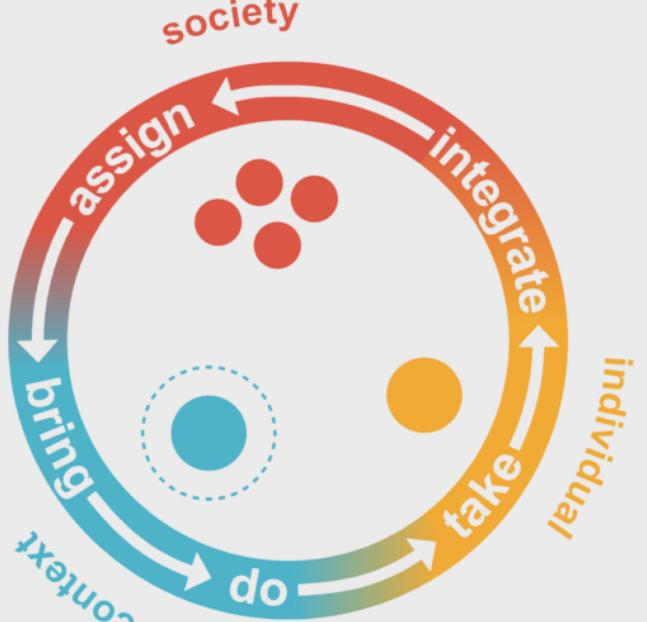
### INTRODUCTION

This study is part of a broader collaboration between three research teams – New Knowledge Organization, Ltd., COSI's Center for Research and Evaluation, and the Center for Research on Lifelong STEM Learning at Oregon State University – to understand how visitor agendas, behavior, and learning relate to the conservation education agenda of most zoos and aquariums (Z/As).

The project has the following three goals:

- To understand how visitor goals and behavior impact learning;
- 2. To understand how the conservation education agenda of most Z/As interlaces with these goals; and
- To understand how the public situates the voice of Z/As in society.

The project explores questions on different experiential levels, looking at the societal, contextual and visit level of an individual to more fully understand outcomes from a single visit.



### **RESEARCH QUESTION**

How do changes in interpretive strategies influence learning behaviors and learning outcomes?



This project was made possible with support rom NSF Grants #1612729 & #1612699

### THEORETICAL CONTEXT


Contextual model of learning (Falk & Dierking, 2000; Falk & Storksdieck, 2005);

• Framing theory (Goffman, 1974; Scheufele, 1999; Scheufele & Nisbet, 2012);

Agenda setting theory (McCombs, 2003; 2005; 2018; Scheufele, 2000; Weaver et al., 2004);

### **RESEARCH SITES**

Nashville Zoo: Giraffe Exhibit



Oregon Coast Aquarium: Sea Otter Exhibit




### IN-SITU QUASI-**EXPERIMENTAL STUDY**

Two conditions at each site: Existing signage focusing on simple descriptive and natural history information (comparison condition) Signage with simple descriptive information and explicit conservation message (treatment condition)

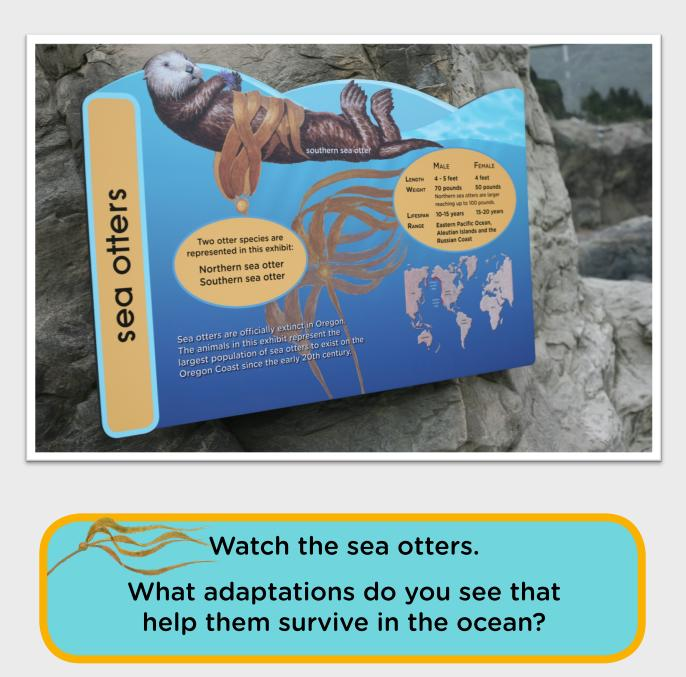


Intercept interviews: Group characteristics Prior interest and experience Time at exhibit Nature of group conversations

talk



## INTERPRETIVE SIGNAGE



## DATA COLLECTION & ANALYSIS

GoPro cameras and microphones mounted across exhibit space capturing visitor behavior and talk

• Perceptions of exhibit message

## Data Analysis: transcription, iterative conversation analysis using coding framework to identify conservation and meaning-making

### **PROJECT PARTNERS**



### **CONTACT INFORMATION**

Kelly Riedinger

Kelly.Riedinger@oregonstate.edu

### Victoria Bonebrake

Victoria.Bonebrake@oregonstate.edu

### Martin Storksdieck

Storksdieck@oregonstate.edu

We would like to thank the NSF, our research team partners at Center for Research and Evaluation at COSI, New Knowledge Organization Ltd., and the Association of Zoos and Aquariums (AZA). We would also like to thank the advisory team for their involvement in this study and to the AZA member institutions for participating as data collection sites. We would also like to thank Dr. Shawn Rowe, Mark Farley, and Kelly Sullivan at the Hatfield Marine Science Center in Newport, Oregon for their guidance on video data collection strategies.

