

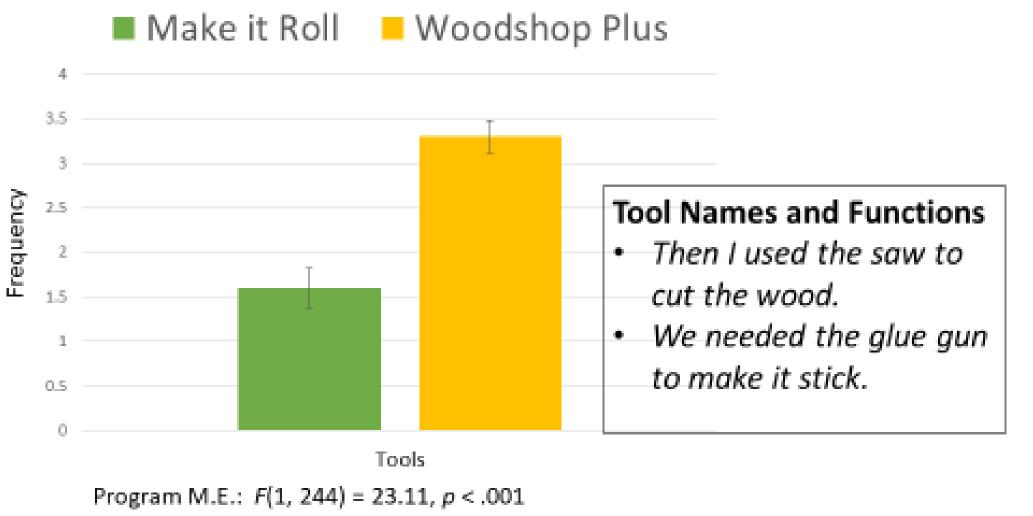
# How can museums advance parent-child engagement in STEM-rich tinkering and reflection?

### **Facilitated Orientations for** Tinkering





#### Tools Names and Functions



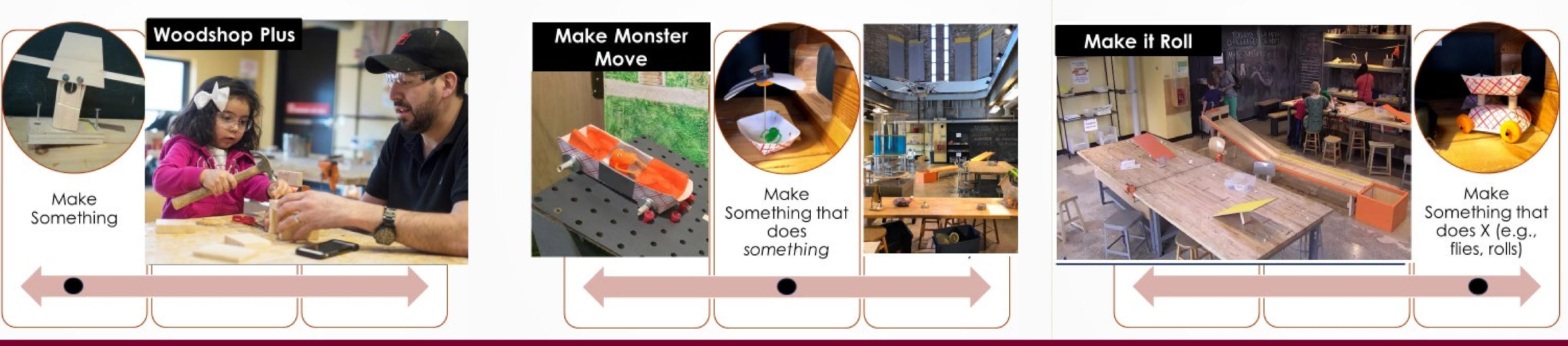
# **Advancing Early STEM Learning Opportunities Through Tinkering and Reflection**

#### Catherine Haden<sup>1</sup> Tsivia Cohen<sup>2</sup> David Uttal<sup>3</sup> & Perla Gámez<sup>1</sup> <sup>1</sup>Loyola University Chicago <sup>2</sup>Chicago Children's Museum <sup>3</sup>Northwestern University




LOYOLA **UNIVERSITY** CHICAGO

## **Continuum of Open-Ended Tinkering Programs**

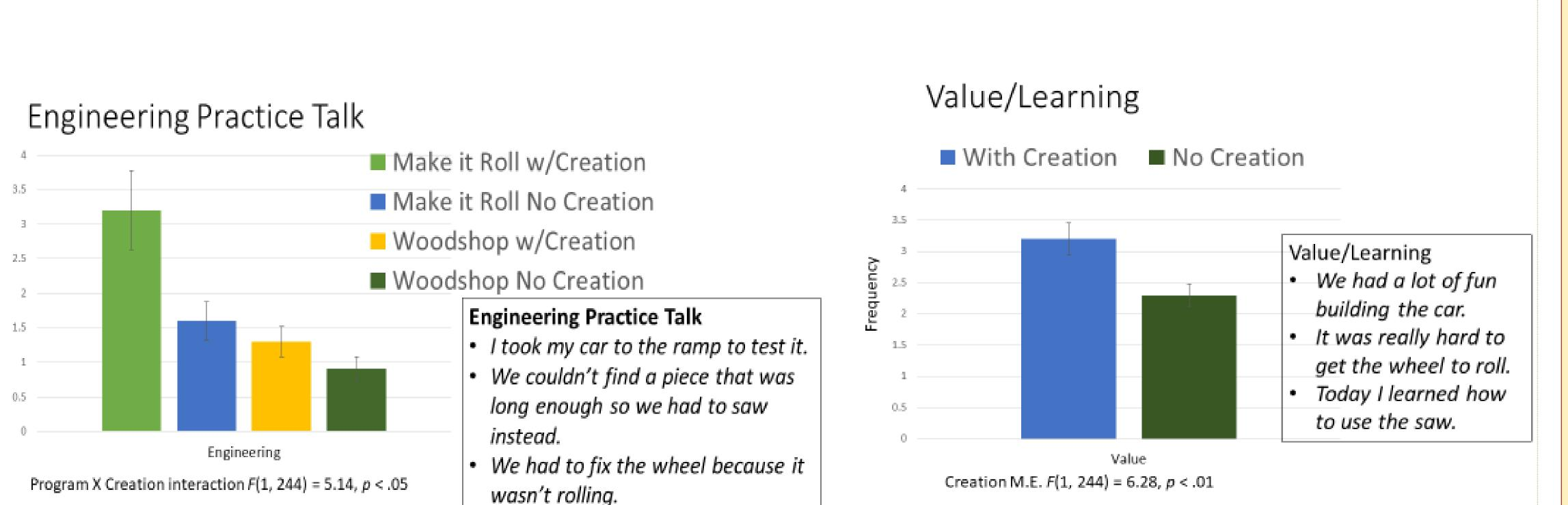


### **Reflections After Tinkering**

#### **Story Hub:** The Mini Movie Memory Maker



(9 year old child)	
INT:	What did
CHI:	I made a c
INT:	You made
	Tell me all
CHI:	Well my da
	And so he
	So I can pu
	And then w
	So then w
INT:	Oh cool. N
	you wanna
CHI:	He started
	he started
	Because I
	trying. And

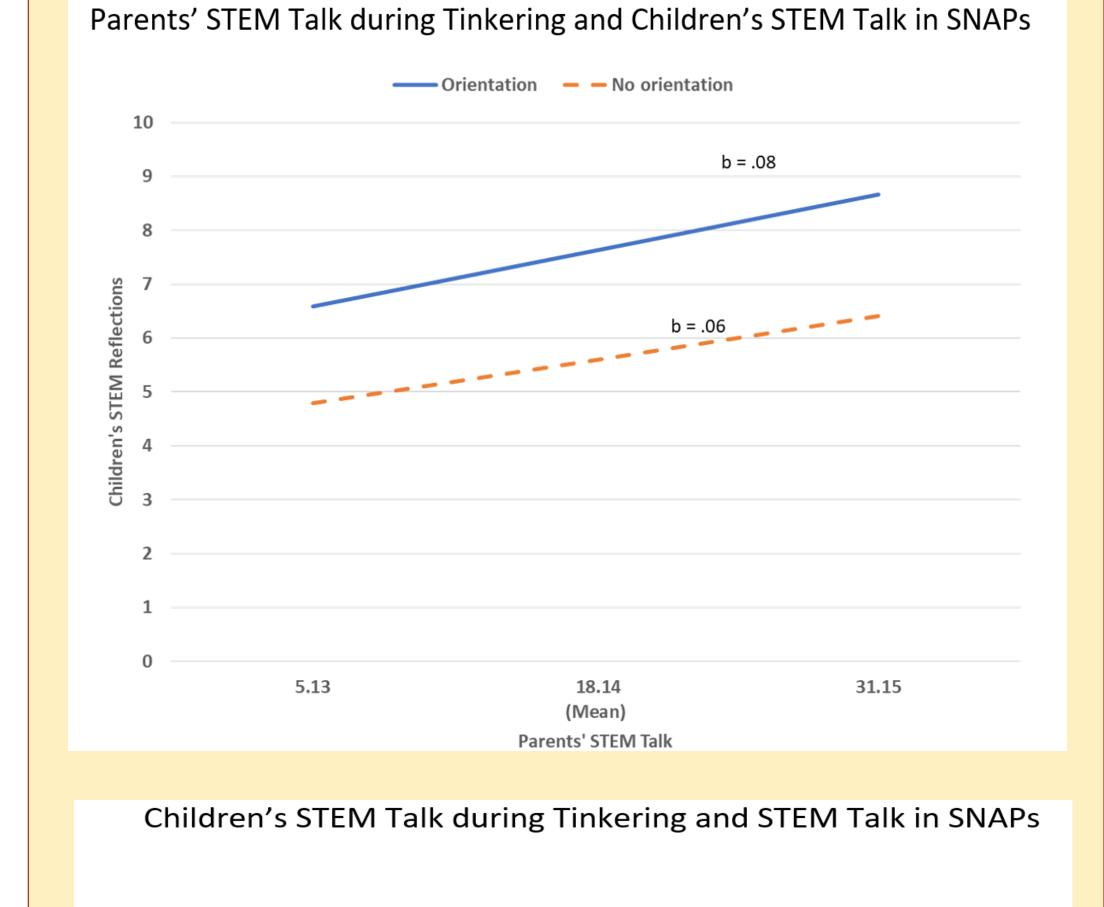






#### **SNAPs: Short Narratives About Projects**

- you do in Tinkering Lab today? car.
- le a car? And how do you make it? all about it.
- dad helped me when I was making it. he helped me make the caps' holes bigger. put the straw in. And so it can roll.
- we tested it out. And then it didn't go all the way. we improved it. And it went like almost there.
- Now you mentioned that your dad helped you. Is that correct? So did ina mention another ways that you guys worked together?
- ed to flip it over and then he made like another one for an example. So ed to flip it over and then make this one. And then I was really confused. I didn't know what it would do. And then it just rolled. So I just kept trying. And then it went all the way down.







This project is supported by the National Science Foundation under Collaborative Grant No: DRL-1516541 DRL-1515788 DRL-1515771

